

# Why Should I Apply for a Scholarship?

- Most awards come as checks written out directly to you; you can spend it on whatever you need, from rent, to books, to tuition, food or even a laptop.
- Scholarships deliver a boost of confidence that acknowledge the hard work you've put in!
- If selected, we will celebrate your success at our Scholarship Awards Ceremony in May – (depending on the status of the pandemic.)

- MPC has 81 unique named scholarships with different purposes.
- MPC awarded 210 students last year out of 388 applicants.
- Scholarship awards vary from \$100 - \$25,000+!
- The average award is \$1,000.



# Who Can Apply?

- If you are enrolled for classes in the Spring 2022
- If you plan to enroll in classes in the Fall of 2022
- Includes second-year students, re-entry students, Veterans and active duty military students, incoming high school graduates, and foreign exchange students!





# Apply by the Deadline: March 6, 2022



mpc.awardspring.com



# Step 1: Go to mpc.awardspring.com

• Click on "Register"



Representatives of the 2019 Group of Scholarship Winners

5 © 2021 Monterey Peninsula College. All Rights Reserve



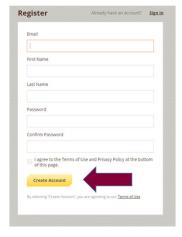
# mpc.awardspring.com A Scholarships Sign In Register Instructions on how to apply at: https://www.mpc.edu/financial-aid/Scholarships/mpc-scholarships Sign In Email Fassword Sign In Enrall Don't have an account?



## Step 2: Sign up using your MPC email address

- If you already have an Awardspring account, you do not need to create a new one
- Please note: If you don't use your MPC email address, your recommendation requests may go into your instructors' spam boxes.
  - Your password must have:
  - · one uppercase letter
  - · one lowercase letter
  - at least one special character or one number

#### **Click "Create Account"**

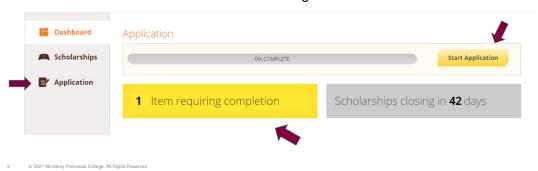




### Step 3: View your dashboard for application status

You can start your application one of three ways:

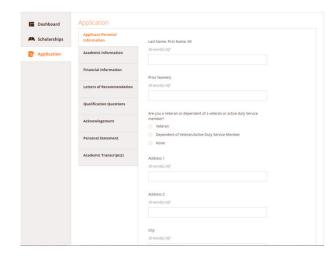
- 1. Click "START APPLICATION"
- 2. Click "1 ITEM REQUIRING COMPLETION" <or>
- 3. Click "APPLICATION" on the left sidebar navigation.





# Step 4: Fill out your scholarship application

Just one application lets you apply to all of the available scholarships!






Step 4 Continued: Parts of the Application

There are 8 sections of the application that you need to fill out:

- Applicant Personal Information—Your basic contact information
- Academic Information—Questions about your major, career plans, and GPA
- Financial Information—Basic questions about your household income and employment status
- Letters of Recommendation—Two are required; four are suggested
- Qualification Questions—These are crucial questions that help determine what scholarships you are eligible for
- Personal Statement—Five essay questions for you to answer to tell who you are and why you deserve a scholarship
- Academic Transcripts—Super easy—you don't have to do anything!
- Acknowledgement—Your electronic signature on the application and acknowledgement that everything is true and accurate.





# Go Slowly! Proofread what you type!

- It's very important to take your time and answer the questions correctly.
- We verify the information you provide prior to your scholarship funds
- Giving an incorrect answer can disqualify you from a scholarship

#### **Example:**

What is your zip code?

If you type in an incorrect zip code (94930 instead of 93940 for instance), you wouldn't be eligible to receive scholarships limited to Monterey County residents.

1 © 2021 Monterey Peninsula College. All Rights Reserve



## Step 4 Continued: Letters of Recommendation

- · You must have at least two letters of recommendation in order to have a complete application.
- · You should ask for four in case somebody does not follow through.
- · Please contact your "recommender" prior to sending them an email request through AwardSpring.
- Please allow your "recommender" at least two weeks to submit a recommendation. (February 20<sup>th</sup> is the absolute latest to ask)
- You will need to log in and verify that they submitted it, and check back with them if they did not.
- You may be disqualified from receiving scholarships if you do not receive at least two letters of recommendation. At best, it will reduce your score greatly.
- Please note that you can submit your fully completed application even if your recommendations have not all been received. After submitting your application, you can still log in and track recommendations, edit them and send new requests.



### Step 4 Continued: Letters of Recommendation

Good options for Letters of Recommendation:

- Teachers
- Counselors
- Pastors
- Employers/Past Employers
- Volunteer Supervisor

Not-So-Good Options for Letters of Recommendation

- Your parents (We're pretty sure they're biased)
- Your drinking buddy (Dude! I'll write your recommendation! "John is a most excellent dude!")
- Someone you just met ("I only met Ariceli two weeks ago, but she seems like a very nice person.")



Step 4 Continued: Qualification Questions

- These are 100% crucial to determining which scholarships you are eligible for
- Take your time, answer them correctly

If you have any questions, set up an appointment for 1-on-1 Assistance by emailing atarbox@mpc.edu or calling (831) 646-4842

Example of a qualification question:

Did you at any point attend a high school in Monterey County?

□Yes

□No

If you graduated from a Monterey County high school and you hit "No" by mistake, you would miss out on at least **SEVEN** scholarships



## Step 4 Continued: Personal Statement

- There are 5 personal statement questions as part of the application.
- They give you a chance to tell the most about who you are as a person.
- They tell your story to the scholarship committee person who is reading and scoring your application!
- Put some time and effort into answering these questions well.
- You can work on them on your own and then copy and paste them into your application
- Utilize the Reading and Writing Center for help.





5 © 2021 Monterey Peninsula College. All Rights Reserved

# Step 4 Continued: Personal Statement

#### The Personal Statement Questions are:

(maximum word count is 500)

- Describe your short- and long-term academic and career goals.
- Pick an experience from your life (whether positive or negative) and explain how it has influenced you.
- Describe your most meaningful achievement(s).
- What are you most passionate about?
- From a financial standpoint, what impact would a scholarship have on your education?

S

16

# Step 4 Continued: Academic Transcripts

Your MPC academic transcripts will be uploaded for you – you don't need to do anything.



17 © 2021 Monterey Peninsula College. All Rights Reserve



# Step 5: Submit Your Application

Once all sections, except Letters of Recommendation, are complete, you can submit your application!

- Plan to "submit" your application before the deadline so you have time to work on "follow-ups" (more information on that in a moment.)
- You can still access and make changes to the Letters of Recommendation section on your application after "submitting." up until the deadline of March 6<sup>th</sup>.



# Step 6: View Follow-Up Work

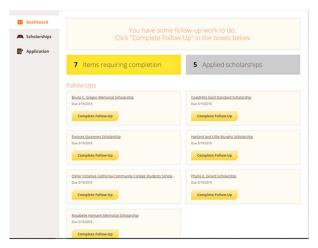
Do you want to increase your chances of winning scholarships?

- If so, click on "View Follow-Up Work" after Submission
- These are essays and additional questions required by some of the scholarships. Complete these to increase your chances of receiving an award!
- Answering these essays and additional questions are NOT REQUIRED, however, you could be eligible for even more scholarships.

19 © 2021 Monterey Peninsula College. All Rights Reserved



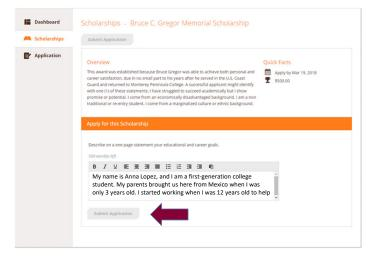
# Step 5 Continued



Click on "COMPLETE FOLLOW-UP" under each item.



# Example of Follow-Up Work



21 © 2021 Monterey Peninsula College. All Rights Reserve

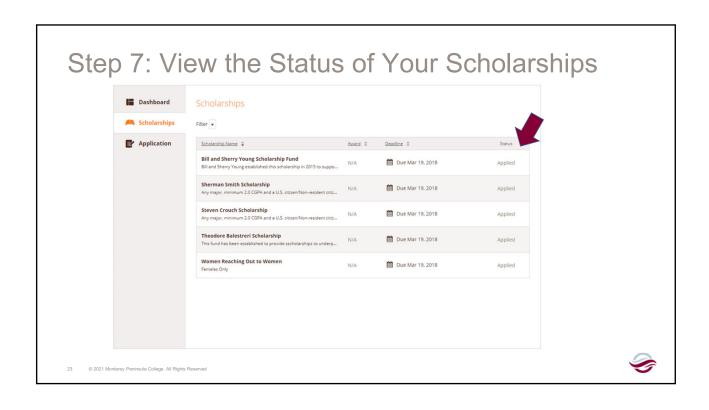


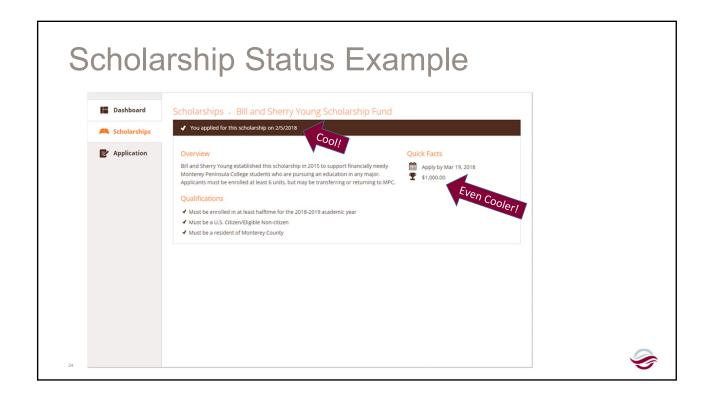
# Step 6: Complete Follow-Up Work



• Optional – <u>but will greatly increase the odds that you will receive a scholarship.</u>







# Step 8: Go Celebrate!





