

# Scorecard 2015: "Skills Builders" and the CTE Outcome

Presentation to MPC Board of Trustees August 26, 2015

Rosaleen Ryan







CURRENT PROFILE



#### STUDENT SUCCESS SCORECARD

### Monterey Peninsula College

Click here to select a different college

MOMENTUM POINTS

REMEDIAL

40 OR OVER

PERSISTENCE

30 UNITS

COMPLETION OUTCOMES DEGREE/TRANSFER

OVERALL

CAREER TECHNICAL EDUCATION

View Rates

Metric Profile

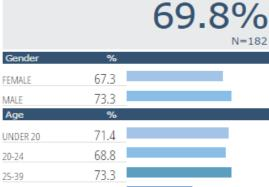
#### Completion

COLLEGE PREPARED

Click here to view trend data

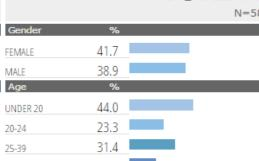
Percentage of degree, certificate and/or transfer-seeking students starting first time in 2008-09 tracked for six years through 2013-14 who completed a degree, certificate or transfer-related outcomes.

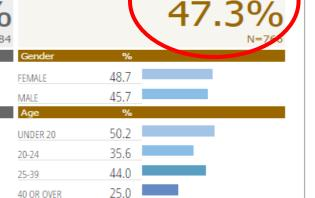
UNPREPARED FOR COLLEGE



45.5

40 OR OVER











Achieved Completion outcome

But there is a subset of Noncompleters with very high course completion rates!

X Non completer



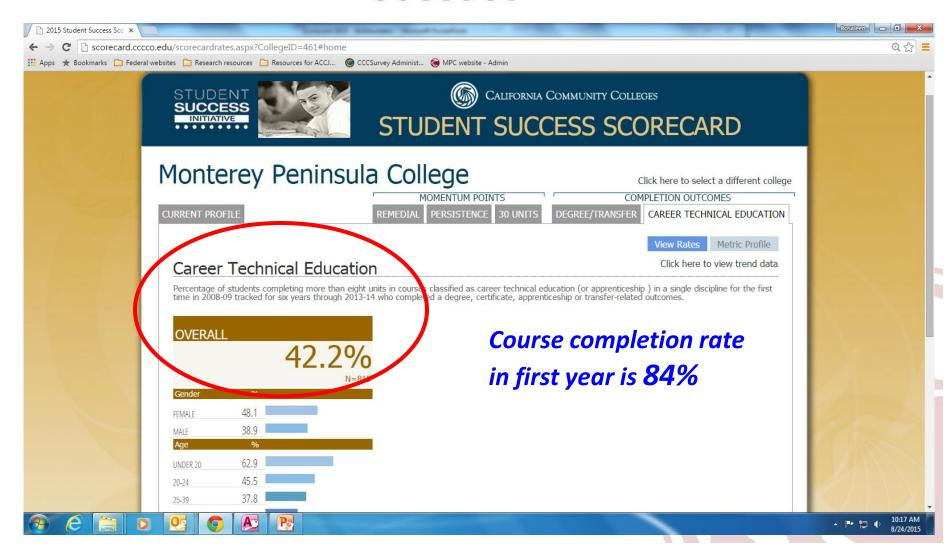
## Today we will talk about "Skills Builders":

- Tend to enroll in CTE courses
- Enrolled part-time for only a few semesters
- High course completion rates but low degree/cert/transfer attainment

"Skills Builders" based on work of Peter Bahr

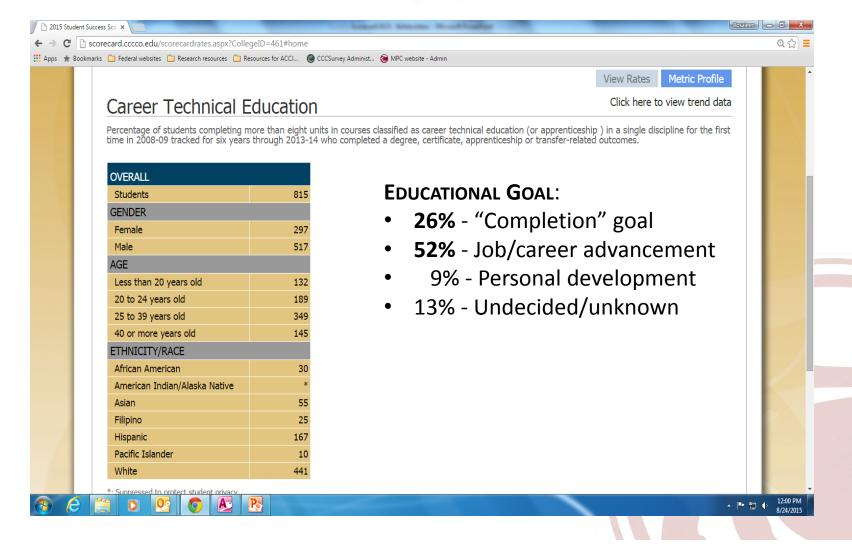


COLLEGE





COLLEGE





**COMPLETION** YEAR 2: 2009-10 YEAR 3: 2010-11 **WITHIN 6 YRS** 51% 70% **64%** persist persist 60% 28% **30%** persist persist 44% 40% 61% persist persist



## Next steps:

- Other ways to measure success for "Skills Builders"
  - Wage increases
  - Job placement
  - Licensure pass rates

